Technical data





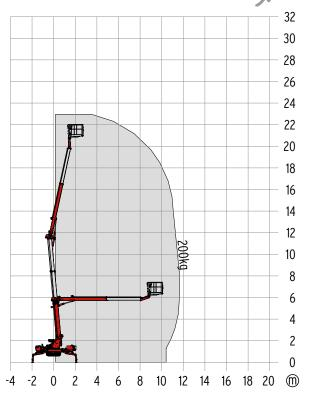
PERFORMANCE


PERFURMANCE	
Working height, max.	23,00 m
Platform height, max.	21,00 m
Horizontal outreach, max. (200 kg)	11,20 m
Up and over clearance, max.	11,50 m
Platform capacitiy, max.	200 kg
Jib, movable	-
Platform, rotatable	180 °
Turntable rotation, max.	360°
To be jacked up on ground slope of	16,7 ° / 30,0 %
Track drive, height- and width-adjustable	23 / 45 cm
Gradeability, max.	16,7 ° / 30,0 %
Slope angle, max.	15,5 ° / 27,0 %
Travel speed, max.	1,3 km/h
MEASUREMENTS*	
Platform (height) (A)	1,10 m
Platform (length) (B)	1,40 m
Platform (width) (C)	0,70 m
Length (D)	6,20 m
Length without platform (E)	<u> </u>
Height (F)	1,97 m
Width, min. (G)	0,98 m
Ground clearance, max. (H)	0,40 m
Track (length x width) (I)	1,45 x 0,20 m
Outrigger footprint both side wide (length) (J)	4,53 m
Outrigger footprint both side wide (width) (K)	4,33 m
Outrigger footprint one side narrow (length) (L)	5,98 m
Outrigger footprint one side narrow (width) (M)	3,42 m
Outrigger footprint both sides narrow (width) (N)	2,58 m
Outrigger plate Ø	0,18 m
WEIGHT*	
Total weight	2990 kg
Live load in travelling position	4,02 kN/m ²
Live load in working position	1,78 kN/m²
Point load per outrigger plate, max.	22,40 kN
POWER SOURCES	·
Standard power sources:	
Electric motor	(230 V, 12,9 A, 2,2 kW)
Combustion engine (Diesel)	Kubota Z602 (10,8 kW / 14,5 hp)
Optional power source:	Nabota 2002 (10,0 kW / 14,3 Hp)
optional power source.	40.1/

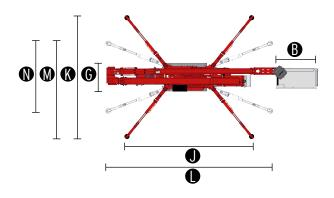
48 V

12,0 I

230 V / 16 A







STANDARDS

2006/42/EG-Machinery directive (Harmonised standard EN280:2001 + A2:2009); 2004/108/EG (EMV) 2000/14/EG (Noise emmission directibve)

Battery drive (lead acid) Fuel tank capacity (Diesel engine)

POWER SUPPLY Electric current, max.



The technical data may deviate +/- 3 % from the specified values.

* Weight and dimensions may vary depending on options and accessories.

Equipment





CHASSIS

- Powerful track drive with hydraulic braking system
- Precise manoeuvring via sensitive, electro hydraulic control panel
- Indoor non-marking rubber tracks, with less tread depth the profile enables smooth travelling
- Hydraulically height- and width-adjustable crawler track drive

STABILISATION

- Electrohydraulic stabilisation with automatic levelling and ground pressure sensor system
- Variable outrigger system with one side or both sides narrow setup option
- Wear resistent, ant-friction outrigger pads

BOOM SYSTEM

- Telescopic lower and upper boom
- All functions available from the platform
- Robust, lockable control panel
- Parallel guided platform with electro hydraulic levelling
- Corner mounted, 180° rotable platform for extra flexibility
- Turntable rotation via high-performance slewing ring, worm gear and hydraulic motor

POWER SOURCE

- Electric motor (230 V, 12,9 A, 2,2 kW)
- Diesel engine Kubota Z602 (10,8 kW / 14,5 hp)
- Start-stop device for combustion engine in the platform

PRODUCTIVITY, SAFETY, QUALITY

- Hydraulic emergency lowering via hand pump
- Power socket in the platform (110 V / 16 A)
- Platform including attachment points for safety harnesses
- Protected, internal power track for platform control
- Hydraulic system filled with biodegradable hydraulic oil
- High-quality paint in RAL 3020 (red)
 - Hydraulic cylinders in RAL 9006 (white aluminum)
 - Engine unit & component support in RAL 9006 (white aluminum)
- Unlockable check valves located directly on hydraulic cylinders
- Hydraulic system protected by pressure relief valves
- Hydraulic tank, emergency control, connecting cables and hoses are mounted protected
- Cable remote control as complete control panel for bottom connection, including storage box
- Hour meter
- Fuzzy control technology

OPTIONS*

- Battery drive 48 V (lead acid) including charging device
- Custom paintwork, one colour, according to RAL scheme
 - (except metallic coatings, signal- or special colours)
- Custom paintwork, two colours, according to RAL scheme
 - (except metallic coatings, signal- or special colours)
- Electric emergency lowering
 - This option can not be combined with battery drive
- White, non-marking rubber tracks with specially arranged profile for optimal grip

ACCESSORIES*

- Safety harness
- 4 sliding pads (700 x 220 x 60 mm)
- Track mat (2000 x 800 x 15 mm)
- 2 protective track covers made of high-quality polypropylene fabric
- 4 covers, piston rod (outrigger)
- Tree package, including
 - Cover (hydraulic tank)
 - Cover (telescopic cylinder hydraulic connection)
 - 4 covers, piston rod (outrigger)
- 2 LED headlights (combustion engine)
- 2 LED headlights (battery drive)
- TOP level 1

TRAILER

- Tandem low platform trailer (aluminium)
 - Maximum permissible weight (3,5 t)
 - Net weight (460 kg)
 - Payload (3040 kg)

CONTACT

TEUPEN Maschinenbau GmbH

 Marie-Curie-Str.13
 Phone
 +49 2562 8161-0

 48599 Gronau
 Fax
 +49 2562 8161-888

 Germany
 E-mail
 mail@teupen.com

* Weight and dimensions may vary depending on options and accessories.

2021-A.en_GB

